Amplify ELA







Contents

Welcome, LAUSD educators!	2
Different to make a difference	4
Pedagogical approach	6
Text selection	8
Social and emotional learning (SEL)	9
Culturally responsive pedagogy	10
English Language Development	11
Integrated ELD support	12
Designated ELD support	14
Unit Overviews	15
Instruction for blended learning models	24
Inside a lesson	26
Inside a lesson	
	28
	28
Digital navigation	28 29 30
Digital navigation Print navigation Structured ELA lesson routines	28 29 30 38
Digital navigation	28 30 38 39
Digital navigation Print navigation Structured ELA lesson routines Data and feedback Homescreen	
Digital navigation Print navigation Structured ELA lesson routines Data and feedback Homescreen Embedded Assessment Measure	
Digital navigation Print navigation Structured ELA lesson routines Data and feedback Homescreen Embedded Assessment Measure Classwork	
Digital navigation Print navigation Structured ELA lesson routines Data and feedback Homescreen Embedded Assessment Measure Classwork Reporting	

Differentiation	47
English learner suppports	49
Reading supports	50
Challenge level support	
Additional program components	52
Multimodal and supplemental resources	54
Amplify Library	55
Custom apps	56
Quests	58
Novel Guides	59
Poetry in America	60
Targeted grammar practice	61
The foundation	62
Reading/Fluency	64
Writing	
Speaking and listening	68
Amplify ELA research base	
Built by educators for educators	
Customer support	74

Welcome, LAUSD educators!

Amplify ELA is different to make a difference. Unlike other K-6 or 6-12 programs, Amplify ELA was carefully crafted to respond to the unique challenges, strengths, and interests of growing adolescents.

With Amplify ELA by your side, you can rest assured that skills will be taught and the standards will be covered, all while ensuring you are free to focus on what's most important—bringing text to life in your classroom and providing each student the right instruction at the right time.



Different to make a difference.



Flexible implementation

We recognize that you need the flexibility to use technology in the way that meets the needs of your students. With Amplify ELA's strong connection between print and digital, you get to choose the implementation method that works best for you. Digital licenses allow for online completion of work, teacher feedback and grading, and digital class management, while traditional print resources allow for a more familiar paper and pencil experience.



100-Day Pathway

With 180 days of instruction, you never have to worry about running out of instruction. However, because many sixth grade teachers like to reserve time for favorite novels and projects, we provide an optional 100-Day Pathway. This abridged version of the curriculum ensures full standards coverage while allowing you the flexibility to incorporate all your favorite content.



Rich, complex, and diverse text

Engaging all learners and teaching great literature in fresh ways is at the heart of the program. The text that students encounter throughout the year was carefully selected to ensure both an opportunity to read rich and complex pieces of work as well as to expose adolescent learners to different people, cultures, ways of life, and experiences, helping them become more aware of and empathetic to differences they encounter in real life.



Unparalleled differentiation

Our embedded differentiation features six levels of support ensuring that one activity can truly serve the needs of every student, and provide appropriate levels of challenge and access for all. More specifically, the program was built on the principles of Universal Design for Learning and was reviewed by CAST, a non-profit education research and development organization.



Integrated and designated ELD

Every core lesson includes point-of-use support for English learners. For those ELs needing even more support, Amplify ELD—the English language development companion to Amplify ELA—provides additional, dedicated instruction designed to give ELs more time with text (including previewing and revisiting key content within core instruction) to build a foundation of academic vocabulary and background knowledge.



Robust system of assessment

All units include a robust system of embedded assessment that provides teachers actionable student performance data long before end-of-unit or benchmark exams. The Embedded Assessment Measure (EAM) reports allow teachers to easily track and interpret student performance without ever interrupting the flow of daily instruction to test students.

Pedagogical approach

Educating early adolescents is a critical endeavor with unique challenges and opportunities. That's why every Amplify ELA lesson is designed to help teachers establish a classroom where students thrive academically, socially, and emotionally, while developing the essential skills of reading, writing, speaking, and listening.

Critical and collaborative engagement

Amplify ELA lessons foster a classroom community that thrives on a wide range of student observations. Lessons immerse students in interactive close reading activities and cognitively challenging work, and keep them engaged through a variety of collaborative, digital, and project-oriented learning opportunities.

Integrated approach/ targeted objectives

Students explore the most compelling aspects of text passages with instruction that targets key standards. By integrating analytic reading practices, evidence-based writing, and academic discussion, students are able to harness and develop the power of their ideas.



Text at the center

Great texts spark curiosity, reveal layered meanings, reflect a diversity of perspectives and identities, and cultivate meaningful conversation and reflection. Amplify puts complex text at the center of every lesson and activity to build the vocabulary, knowledge, and literacy skills students need to succeed in middle school, high school, and beyond.



Multimodal and strategic technology

Activities harness multiple learning modes, using media tools, digital apps, and a variety of visual and physical experiences to strategically support and enhance student learning.

High expectations/ strong supports

Distinct levels of differentiation mean that all students—struggling readers, students ready for advanced work, and English learners—can take on the challenge of rigorous work while data and digital tools allow teachers to ensure progress.

Timely feedback and actionable data

Embedded formative assessment measures and targeted feedback tools mean teachers can make timely decisions about their instructional strategy and provide the guidance students need to thrive as readers and writers.







Text selection

The design of every Amplify ELA unit begins with the selection of rich, complex texts that focus on topics and themes relevant to growing adolescents. Units are then designed to target the most powerful aspects of each text and engage students in a multitude of activities that put text at the center of instruction. Texts become more complex throughout the year as students' reading skills grow, adding up to a rigorous sequence that rewards effort and builds knowledge across subject areas.

Amplify worked with teachers and literacy experts to compile a list of titles to consider for the ELA curriculum, then tested those texts in classrooms. These tests assessed text complexity by considering three essential parts: the text's quantitative and qualitative aspects and the task that students will perform with it.

Quantitative measures analyze specific aspects of text (e.g., word frequency and difficulty, sentence length, and text cohesion).

QT: 1090L

Qualitative measures analyze the complexity of the text's structure, language conventions and clarity, knowledge demands placed on readers, and levels of meaning or purpose.



Reader and task measures analyze reader attributes such as motivation, knowledge, and skill with the level of difficulty of each task.



Texts in the Amplify ELA curriculum cover a wide range of topics, themes, and genres, with differentiated supports that ensure that all students can work through each reading and lesson. Taken as a whole, the texts show students a diverse picture of the world, while fostering a lifelong love of reading.

Texts were selected for Amplify ELA using the following criteria:

- · Text complexity as defined by qualitative, quantitative, and reader and task measurements as required by state standards and the Amplify Text Complexity Index
- Balance of literary (L) and informational (i) texts
- · Varied representation of genres: novels, plays, poetry, biographies, and other full-length texts
- Varied representation of diverse cultures, perspectives, and authors
- Engaging texts that extend learning and support students as they build knowledge
- Grade-appropriate texts, with scaffolding and compelling activities to support student engagement
- · 100% authentic texts
- · A library with more than 650 complete books, both classic and contemporary, encompassing a wide range of genres, topics, and cultural perspectives

Social and emotional learning (SEL)

Social and emotional learning (SEL) is embedded in Amplify ELA lessons, classroom culture, and professional development. The rich texts at the heart of the program provide a foundation for SEL, exposing students to different people, cultures, ways of life, and experiences to help them become more aware of and empathetic to differences they encounter in real life. Activities accompanying these texts in the curriculum reflect core SEL principles through a focus on cooperative learning, self-assessment and self-reflection, and competence and confidence building.

Classroom routines and guidelines are woven into the program to support students in improving their self-management skills and building a community of readers and writers.

Examples of SEL principles at work in Amplify ELA:



Fostering empathy

Summer of the Mariposas by Guadalupe Garcia McCall is a novel that follows the journey of the Garza sisters into Mexico and back, but it also navigates the personal journey that the girls take to find themselves, one another, and their family. This journey is part of what makes this novel such a good fit for grade 6 students.



Collaborating

Students work together to establish rules and processes for Socratic seminars and develop questions aimed at thoughtful and thoughtprovoking dialogue.



Writing from personal experience


Students write about a specific place and time in their lives, using descriptive details to reveal emotion in their personal narratives.

Culturally responsive pedagogy

Amplify ELA is built on the conviction that equitable instruction is vital to an effective program—that curricula must provide all students with the same opportunities to achieve academic success, and that texts must be relevant to culturally diverse classrooms.

With that in mind, Amplify ELA lessons provide:

- Multiple levels of reading and writing supports to allow every student, including English learners, to read and write about the same texts.
- A culturally diverse collection of authors, protagonists, and topics to ensure that texts are relevant and relatable.
- Numerous feedback moments with opportunities for teachers to understand their students' stories and create a community of learners.
- A focus on communication from teacher to student and student to student, through frequent small-group collaborations and large-group activities such as debates and Socratic seminars.



English Language Development

Amplify ELA is built on Universal Design for Learning principles and designed to ensure *all* students can work with the same rigorous texts.

Amplify ELA

Integrated ELD support


Embedded scaffolding, differentiation, and additional activities within Amplify ELA help English learners participate in the same core activities as their English speaking peers.

Designated ELD support

Companion ELD lessons and activities provide dedicated time outside of the core instruction for English learners to build background knowledge, academic vocabulary, and close reading skills.

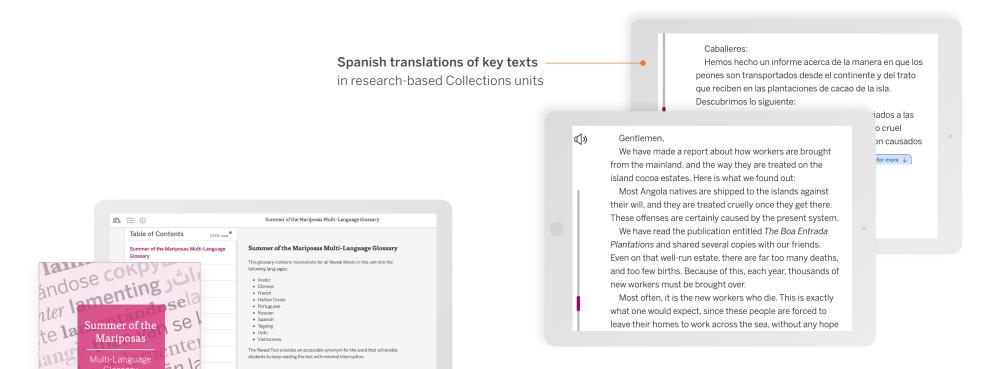
Integrated ELD support

With Amplify ELA's integrated ELD support, every student is given a chance to shine. Embedded supports for English learners (ELs) enable all students to engage with and participate in discussion of the same grade-level texts.



Differentiated writing prompts with simplified language, guiding questions, and sentence starters

	Unit 3: Argumentative Writing Collection Research • Lesson 3 Writing Prom
To wr	ite your response, use "Chocolate."
1.	Highlight lines in the poem that describe the rich taste of chocolate.
2.	Dove creates vivid images in her poem to show how chocolate looks, feels, and tastes. List two of those images here.
3.	Does Dove find chocolate irresistible? Describe two or three details from the poem to support
	Does Dove find chocolate irresistible? Describe two or three details from the poem to support your answer. (Hint: Irresistible means something you like so much that you have to have it.) se one or two of these sentence starters to help you get started writing.
	your answer. (Hint: Irresistible means something you like so much that you have to have it.)
	your answer. (Hint: trresistible means something you like so much that you have to have it.) se one or two of these sentence starters to help you get started writing. I think Dove (does/doesn't) find chocolate irresistible because
	your answer. (Hint: Irresistible means something you like so much that you have to have it.) se one or two of these sentence starters to help you get started writing. I think Dove (does/doesn't) find chocolate irresistible because
	your answer. (Hint: trresistible means something you like so much that you have to have it.) se one or two of these sentence starters to help you get started writing. I think Dove (does/doesn't) find chocolate irresistible because
	your answer. (Hint: trresistible means something you like so much that you have to have it.) se one or two of these sentence starters to help you get started writing. I think Dove (does/doesn't) find chocolate irresistible because
	your answer. (Hint: trresistible means something you like so much that you have to have it.) se one or two of these sentence starters to help you get started writing. I think Dove (does/doesn't) find chocolate irresistible because
	your answer. (Hint: trresistible means something you like so much that you have to have it.) se one or two of these sentence starters to help you get started writing. I think Dove (does/doesn't) find chocolate irresistible because
	your answer. (Hint: trresistible means something you like so much that you have to have it.) se one or two of these sentence starters to help you get started writing. I think Dove (does/doesn't) find chocolate irresistible because
	your answer. (Hint: trresistible means something you like so much that you have to have it.) se one or two of these sentence starters to help you get started writing. I think Dove (does/doesn't) find chocolate irresistible because
	your answer. (Hint: trresistible means something you like so much that you have to have it.) se one or two of these sentence starters to help you get started writing. I think Dove (does/doesn't) find chocolate irresistible because



Personalized Vocab App instruction

featuring EL-appropriate word lists, unique games, and additional visual supports

Multi-Language Glossaries in Arabic, Chinese, French, Haitian-Creole, Portuguese, Russian, Spanish, Tagalog, Urdu, and Vietnamese



Designated ELD support

Amplify ELD, the companion program to Amplify ELA, provides dedicated ELD instruction following a six-lesson cycle. During each lesson cycle, instruction revolves around text passages pulled from the core ELA text. This approach ensures ELs have ample time to interact with and understand a text, which in turn boosts their proficiency in reading and with the other language domains.

Lesson 1

Conversation & Collaboration lessons focus on oral language development through partner work and small-group activities with the goal of helping students build background knowledge and analyze and produce language.

Lesson 2-5

Students work with two passages from the ELA core text that are integral to understanding the characters, concepts, and overarching message of the whole text. For each passage, students participate in close reading, vocabulary work, and partner and whole-group discussions. In addition, they draft written responses to prompts that are first discussed as a whole class.

Lesson 6

Students work to unpack complex sentences and revise and finalize their written responses to whole-class prompts.

	Lesson 1 Conversation & Collaboration	Lesson 2 Introducing & Connecting to Text	Lesson 3 Responding to Text	Lesson 4 Introducing & Connecting to Text	Lesson 5 Responding to Text	Lesson 6 Unpacking a Super Sentence
Text	(paper lesson)	Passage 1		Passage 2		Passage 1 or Passage 2
	Build Background	Vocabulary	Vocabulary			
	Analyze Language Produce Language	Introduce New Vocabulary	Review/Expand Vocabulary	Introduce New Vocabulary	Review/Expand Vocabulary	Unpack a Complex Sentence
		Read/Discuss	Read/Discuss			
Activities		Read/Discuss to Comprehend Discuss: What's Your Story? Connect to a theme/ topic in the passage	Reread/Discuss to Support an Opinion	Read/Discuss to Comprehend Discuss: What's Your Story? Connect to a theme/ topic in the passage	Reread/Discuss to Support an Opinion	
		Writing		Language		Writing
		Conversational Writing	Response to Text	Grammar Instruction and Practice	Grammar Instruction and Practice	Revision Assignment for Lesson 2 Writing

Unit Overviews

Amplify ELA consists of six multimedia units. In grade 6, five of the units focus on complex literary texts while two are Collections units based on primary source documents and research.

Grade 6 core units



6A: Dahl & Narrative





6D: The Greeks



6B: Mysteries & Investigations (i)(L)



6E: Summer of the Mariposas



6C: The Chocolate Collection (i)(L)



6F: The *Titanic* Collection

(i) (L)



(i) Informational

6A: Dahl & Narrative

SUB-UNIT 1 • 1 LESSON

SUB-UNIT 2 • 10 LESSONS

SUB-UNIT 3 • 12 LESSONS

SUB-UNIT 4 • 4 LESSONS



Students begin with narrative writing and then apply their new observational skills to lively readings from Roald Dahl's memoir Boy.

TEXTS

- Boy: Tales of Childhood by Roald Dahl
- "Choice" from Inside Out & Back Again by Thanhha Lai
- Excerpt: Tony Hawk: Professional **Skateboarder** by Tony Hawk with Sean Mortimer

- Excerpt: The Story of My Life by Hellen Keller
- Excerpt: The Secret Garden by Frances Hodgson Burnett





ACTIVITY HIGHLIGHTS

Narrative writing: Use dialogue, details, and description to bring a moment to life

Writing workshops: Respond with constructive comments to peers' writing

TOPIC & THEME

The impression of a moment

READING

Observe how an author creates a character

WRITING

Focus on a moment in the text and develop a unique perspective about it

TEXT FEATURES

Memoir with vivid descriptions and 20thcentury British slang





6B: Mysteries & Investigations

SUB-UNIT 1 • 1 LESSON

SUB-UNIT 2 • 15 LESSONS

SUB-UNIT 3 • 6 LESSONS

SUB-UNIT 4 • 4 LESSONS

SUB-UNIT 5 • 5 LESSONS



Students read stories about yellow fever and Sherlock Holmes, then develop hypotheses by cataloging theories and exploring details and clues.

TEXTS

- The Secret of the Yellow Death: A True Story of Medical Sleuthing by Suzanne Jurmain
- Excerpt: Fever 1793 by Laurie Halse Anderson
- "The Speckled Band" and "The Red-Headed **League"** by Sir Arthur Conan Doyle
- · "Yellow Fever Circles Brazil's Huge Cities" by Shasta Darlington and Donald G. McNeil Jr., The New York Times



ACTIVITY HIGHLIGHTS

Evidence evaluation app: Evaluate the evidence that supports or refutes three competing scientific theories

Role-play: Assume the identity of a medical experiment volunteer and debate the ethics of human subjects

Detective apps: Investigate clues and draw conclusions about Sherlock Holmes's detective stories

TOPIC & THEME

Reading like an investigator

READING

Assess the credibility of evidence used to support conclusions

WRITING

Explain which trait is most useful to problemsolving investigators

TEXT FEATURES

Detective stories, inductive reasoning, narrative nonfiction of scientific discoveries



6C: The Chocolate Collection

SUB-UNIT 1 • 4 LESSONS

SUB-UNIT 2 • 4 LESSONS

SUB-UNIT 3 • 4 LESSONS

SUB-UNIT 4 • 4 LESSONS

SUB-UNIT 5 • 8 LESSONS



Students conduct independent research to better understand the strange and wonderful roles that chocolate has played throughout history.

TEXTS

- Excerpt: **Chocolat** by Joanne Harris
- Excerpt: **The Dharma Bums** by Jack Kerouac
- "Is It Fair to Eat Chocolate?" by Deborah Dunn, Skipping Stones
- "Pilot Dropped Candy Into Hearts of Berlin," ABC News
- "Can Chocolate Be Good for My Health?" by Katherine Zeratsky, MayoClinic.org
- Excerpt: "Good Harvest" by Karen E. Lange, All Animals/The Humane Society of the United States
- "Eat More Chocolate, Win More Nobels?" by Karl Ritter and Marilynn Marchione, Associated Press

- Excerpt: "Prehistoric Americans Traded Chocolate for Turquoise?" by Christine Dell'Amore, National Geographic News
- Excerpt: "Dark Chocolate: A Bittersweet Pill to Take" by Mary Brophy Marcus, USA Today
- Excerpt: **Appendix C Statement** from *Labor in Portuguese* West Africa by William A. Cadbury
- Letter from Lord Rothschild to Laurence Fish
- "Chocolate" from American Smooth by Rita Dove
- Excerpt: Act I, Scene Eight from Cosi fan tutte: English National Opera Guide 22



ACTIVITY HIGHLIGHTS

Independent research: Construct research questions and explore online for answers

Debate: Argue for or against including chocolate in school lunches

Multimedia presentation: Create an interactive timeline to illustrate research findings

TOPIC & THEME

Facts and stories of chocolate through the ages

READING

Identify various sources' perspectives on a topic

WRITING

Synthesize information from several sources to develop an argument

TEXT FEATURES

Primary and secondary source materials, varied topics and perspectives



6D: The Greeks

SUB-UNIT 1 • 6 LESSONS

SUB-UNIT 2 • 7 LESSONS

SUB-UNIT 3 · 6 LESSONS

SUB-UNIT 4 • 5 LESSONS



Using Greek myths, students move from considering the state of a single person to contemplating broader questions concerning the role people play in the world and the various communities they inhabit.

TEXTS

- "Prometheus" from Heroes, Gods and Monsters of the Greek Myths by Bernard Evslin
- Excerpts: **The Odyssey** by Homer, translated by E.V. Rieu
- "Arachne" from Selected Tales from Ovid by Ted Hughes
- Excerpt: The Arabian Nights' Entertainments, "Second Voyage," by Andrew Lang





ACTIVITY HIGHLIGHTS

Quest: Explore the world of Olympian gods and meet the characters of Greek mythology

Performance: Interpret the text by acting out scenes from Greek myths

Myths in your own words: Reimagine Greek myths by changing point of view, chronology, or key details

TOPIC & THEME

Man vs. gods in ancient Greece

READING

Analyze what symbolic characters show about human nature

WRITING

Write about the development of a shared theme in two texts

TEXT FEATURES

Modern prose retellings of myths and translation of ancient narrative poem



6E: Summer of the Mariposas

SUB-UNIT 1 • 20 LESSONS

SUB-UNIT 2 • 5 LESSONS




Students enact three critical reading moves to practice both the small- and large-scale analyses involved in reading novels.

TEXTS

- Summer of the Mariposas by Guadalupe Garcia McCall
- Excerpt: **The Odyssey**, a graphic novel by Gareth Hinds
- "The Iron Horse" passage from Enrique's Journey by Sonia Nazario
- Excerpt: **The Odyssey** by Homer, translated by E.V. Rieu





ACTIVITY HIGHLIGHTS

Hero's journey map: Complete your own map of the hero's journey in Summer of the Mariposas

Aztec Lotería cards: Research Aztec mythology and use Lotería-inspired templates to present key figures

Meet the author: Watch and discuss videos of Guadalupe Garcia McCall, author of Summer of

the Mariposas

TOPIC & THEME

The hero's journey through Aztec mythology

READING

Trace a character's arc from the beginning of a novel to the end

WRITING

Analyze how character traits assist a heroic character on their journey

TEXT FEATURES

Latinx YA novel incorporating magical realism, Aztec mythology, hero's journey



6F: The *Titanic* Collection


SUB-UNIT 1 • 4 LESSONS

SUB-UNIT 2 • 4 LESSONS

SUB-UNIT 3 • 4 LESSONS

SUB-UNIT 4 • 4 LESSONS

SUB-UNIT 5 • 8 LESSONS



Students explore primary source documents and take on the role of a passenger from the *Titanic*'s manifest to consider gender and class issues as they research and write narrative accounts from the point of view of the passengers.

TEXTS

- "Discovery of the Titanic" by Lapham's Quarterly editors
- · "MAY BE WAIFS' MOTHER. Mme. Navratil of Nice Believes Babies Saved from Titanic Are Hers." The New York Times
- Excerpt: "The Iceberg Was Only Part of It" by William J. Broad. The New York Times
- Excerpt: Chapter 6—"Women and Children First!" from Sinking of the Titanic and Great Sea Disasters by Logan Marshall
- · "Rusticles on Titanic Contain New Iron-Eating Bacteria, Study Says," by Jack Philips, Epoch Times

- Introduction from Sinking of the "Titanic" Most Appalling Ocean Horror by Jay Henry Mowbray, Ph.D., LL.D
- Excerpt: Chapter 7—"There Is Your Beautiful Nightdress Gone" from A Night to Remember by Walter Lord
- Excerpt: **Testimony of Olaus Abelseth** from United States Senate Inquiry
- Final Wireless Transmissions Aboard the RMS Titanic. April 14, 1912
- Untitled Poem read at the Titanic Memorial Dedication in Belfast, Ireland—June 1920, anonymous





ACTIVITY HIGHLIGHTS

Role-play: Assume the identity of an actual *Titanic* passenger, then research their experience and write a letter from their point of view

Socratic seminar: Engage in student-led discussions about research topics

Multimedia presentation: Create social media passenger profiles and share insights with the class

TOPIC & THEME

The lives and experiences of the *Titanic* passengers



READING

Compare and contrast perspectives on a single event

WRITING

Develop a question, conduct research. and create a multimedia project

TEXT FEATURES

Compelling artifacts from voyage, including menus, journals, letters, and photographs

Story Writing



Dynamic character development and plot structure.

Story Writing sub-unit:

• Creating a Believable Character

ACTIVITY HIGHLIGHTS

Creative writing: Use dialogue to reveal character and drive plot

Develop plot: Analyze mentor texts to understand plot structure

Writing workshop: Provide and receive constructive feedback

Grammar



Key grammar topics, foundational review, and grade-level practice.

Grammar sub-units:

- What Is a Complete Sentence?
- Expanding the Complete Sentence
- Understanding the Pronoun
- Pronoun Usage: Agreement and Reference
- Verb Tense
- · Verb Moods, Modals, and Voice
- Punctuation
- Mastering Conventions I, II, III
- Mastering Conventions IV: Spelling

ACTIVITY HIGHLIGHTS

Practice: Select directed exercises

Teacher led: Instruction for whole-class activities


Integrate grammar skills: Structured opportunities

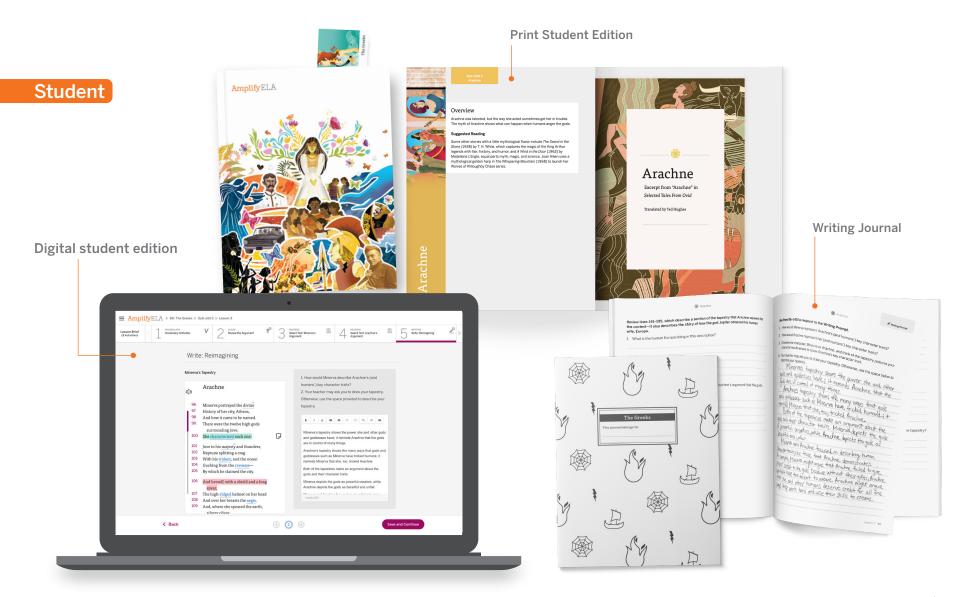
to weave skills into writing

Instruction for blended learning models

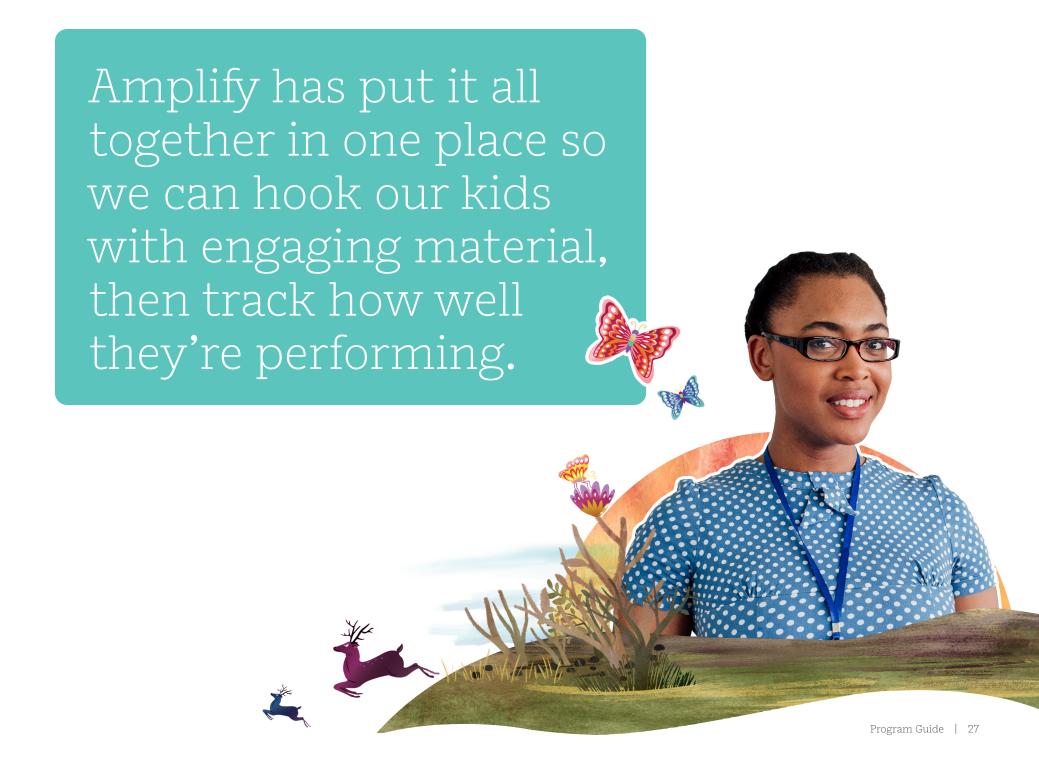
Amplify ELA's new blended curriculum can be used in classrooms with limited access to devices, allowing teachers to make choices about when their students use devices without compromising learning or full standards coverage.

Amplify ELA's blended approach keeps a strong connection between print and digital by having the teacher project uniquely digital moments as students work in their print Student Editions and Writing Journals. This approach works when Wi-Fi or devices are unavailable for both brief or extended periods of time.

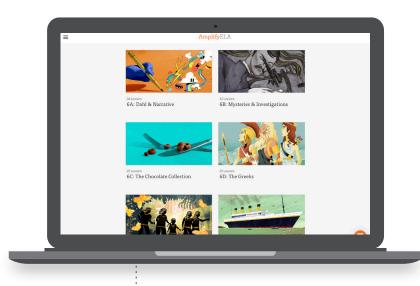




Inside a lesson



Digital navigation (Teacher)

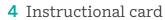


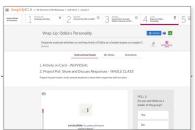












5 Student card



Print navigation (Teacher Edition)



1 Sub-Unit Overview



2 Sub-Unit at a Glance



3 Preparation Checklist



4 Lesson



5 Lesson (continued)



Structured ELA lesson routines with flexible activities







Build vocabulary

5 minutes

Close read

20-25 minutes

Develop word knowledge

Students work with the adaptive Vocab App to build key text and academic vocabulary and track their level of mastery.

Collaborate and interpret text

Students read analytically to build content knowledge and analyze writers' intentions, choices, and claims. Through a wide variety of activities, students unpack the text by analyzing evidence, discussing interpretations, collaborating, working visually, listening to readings, and developing connections across texts.

Performance task 15-20 minutes

Develop and present ideas

Students continue to refine their understanding of the text, topic, and standard with frequent writing activities that ask them to develop their analyses with claims and evidence. To show further evidence of their learning and communicate their ideas, students also participate in Socratic seminars, discussions, performances/ presentations, role-playing a character from the text, or trying on a writer's style.





5 minutes

Solidify learning

Amplify lessons offer two ways for students to reflect on learning at the end of the lesson.

- Exit Ticket: Quick snapshot of students' understanding of the standard targeted by the lesson's close reading.
- Wrap-Up: An opportunity to reflect on the ideas discussed, extend students' thinking, or preview upcoming material.



Independent work

10-20 minutes

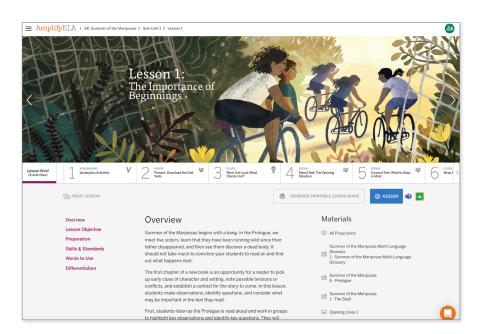
Solo

Students apply their developing reading skills to a new text by annotating and answering a range of auto-scored questions that track their reading comprehension.

The following pages show how the Amplify ELA routines and activities come together in a lesson from 6E: Summer of the Mariposas.

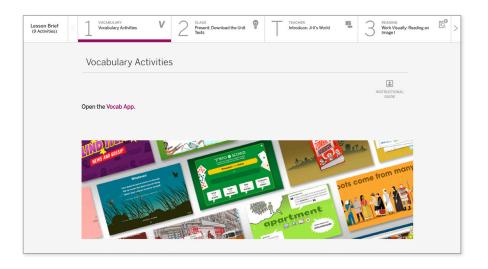


1 Overview & planning ······ 2 Vocab App V·····

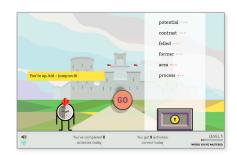


The Lesson Brief equips teachers with the tools they need to plan instruction. It begins with an Overview, which describes the big ideas students will grapple with, and summarizes the lesson's sequence of activities. Next, there is a Preparation section, which points out key moments and materials to prepare. The Preparation section also describes the location and content of the lesson's Exit Ticket.

The Lesson Brief also includes: the Lesson Objective, which details the reading, writing, and/or speaking and listening objectives; Words to Use, which points out key vocabulary from the reading; Skills & Standards, which lists the focus and coverage standards; and Differentiation, which describes differentiated supports and provides additional suggestions for modifying activities.



The Vocab App helps students master vocabulary words through game-like activities based on morphology, analogy, synonyms/ antonyms, and deciphering meaning. They also help students develop dictionary skills by focusing on parts of speech, etymology, and multiple meanings. In addition, EL-appropriate word activities ask students to match an English definition, Spanish translation, context sentence, audio pronunciation, and visual definition. These activities also align to vocabulary standards.



Vocab play screen (Student view)

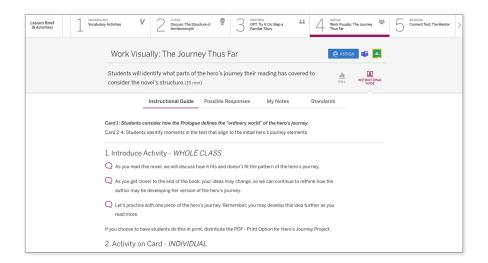


Vocab Reporting (Teacher view)

······ 4 Work Visually

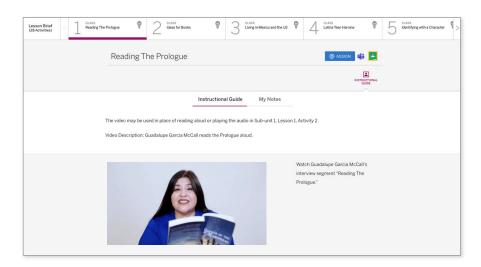
------ 5 Author videos & dramatic readings (





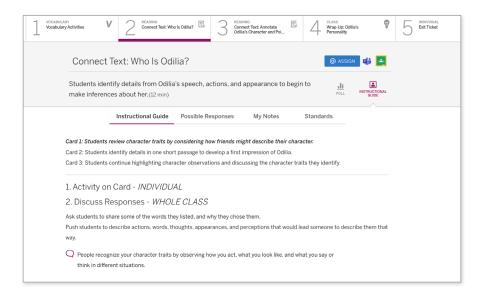
Visualization activities are an essential part of Amplify ELA, as they open the door to more comprehensive understanding of complex texts. In these learning experiences, students break apart the text in visual ways or use visual cues to "see" key details as they construct meaning.

Visualization activities include using an app to "see" the evidence for and against scientific theories, making storyboards and planning visual adaptations of texts to "read like a movie director," and comparing and contrasting illustrations with key textual moments.




Students benefit from using listening comprehension skills as they build fluency with complex texts. In these close reading experiences, students listen to the text, perform the text out loud, or watch a dramatic reading of the text.

...... 6 Reading/eReader



Reading standards establish high expectations for all students, even as they enter sixth grade at a variety of reading levels. In Amplify ELA lessons, students access universal supports embedded in the eReader (and built into the print versions of the text) to help them participate fully in grade-level activities.




ning of our hair, which was not only clumpy with dirt residue from the river we particles clinging to her bangs. I reached over bigger pieces of debris out of them as I mulled

predicament.

"Well, it's not like we'll have a choice. This is tucked her shirt into her shorts, as if that was g a difference.

The twins nodded at each other. "This is?" his is huge," they said in unison. They h ving each other's sentences. The

Reveal: By clicking on these pre-selected words, students access short, contextual definitions for key and challenging vocabulary.



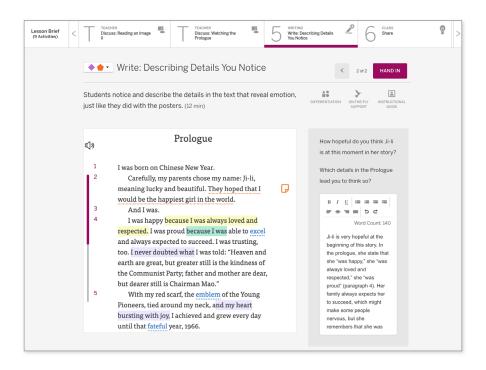
Highlight, Bookmark, and Notes:

The digital highlighting, bookmarking, and annotation tools allow students to save and review any text notes from any lesson.



Text size and line spacing: Students can adjust text size and line spacing to find what work best for them.

..... 7 Writing \=



Two or three times a week, students complete their reading work by developing a piece of writing to refine their reading analysis. They write for 10–15 minutes, focusing on one claim in response to a prompt, and using evidence from the text in support of their claim.

In this lesson, students build on their discussion of the setting and their analysis of the passage to determine the author's point of view at the start of her memoir.





Differentiated supports: Five levels of differentiated supports can be assigned in the moment or in advance to help every student work productively.



Writing within the digital platform:

Having the text at hand allows students to see their reading annotations and easily copy evidence from the text into their writing. And for teachers, point-ofuse tips provide clear guidance on the best ways to support students.

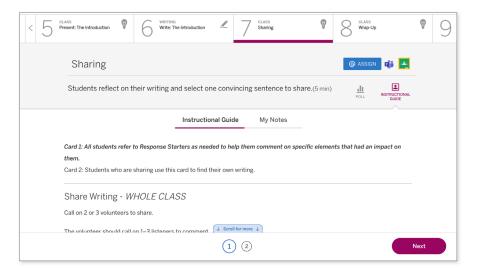


Automated Writing Evaluation:

By clicking into an activity in Classwork, teachers are able to see all students' work and give targeted feedback.

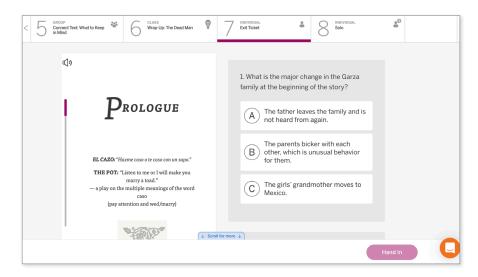
------ 8 Share (=

····· 9 Exit Ticket 💆



Establishing a supportive writing community in the classroom helps students develop their voices as writers. Each writing activity is coupled with a sharing session, where clear routines and studentfacing feedback protocols support students as they share and respond to each other's writing. Here, students try out their writing with an audience of their peers to figure out how to express their ideas in a clear and convincing way. In addition, these sharing sessions allow students to learn from the range of perspectives in the classroom.

Clear and consistent Response Starters ensure that students provide feedback that targets key skills and focuses on where a student is using a skill effectively, fostering an effective and supportive feedback environment.

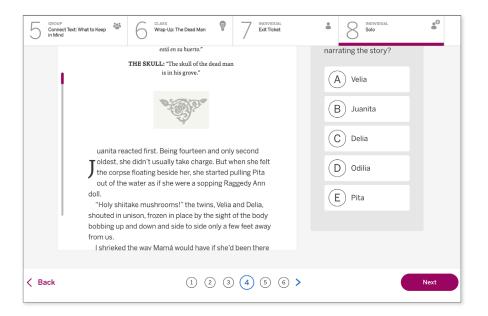


The Exit Ticket at the end of each lesson aligns to a lesson focus standard. Exit Ticket reporting provides teachers with a quick gauge of students' ability to work with that standard.

Exit Tickets assess students' understanding of the standard targeted by the lesson's close reading. Wrap-Ups offer an opportunity to reflect on the ideas discussed, extend students' thinking, or preview upcoming material.

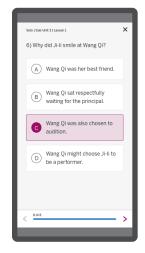


..... 10 Solo



Nearly every lesson ends with a Solo—a reading activity students are meant to complete independently before the following lesson. In most Solos, students read a passage and answer questions designed to assess their understanding, draw their attention to important details, and develop their familiarity with a range of question types. Each unit also features a few Solos where students choose one of the 650+ books in the Amplify Library, read for 20 minutes or more, and provide feedback about the book.

Reading comprehension Solos are differentiated to support students reading below grade level. Supports include text previews, which are written at a lower Lexile level and help students focus on key ideas; reduced text, which focuses students on the most critical passages; and a reduced selection of comprehension questions.



Mobile Solos: Students without a computer at home can complete their Solos on their phone. All Solo responses submitted on a mobile device will automatically sync with the digital curriculum, so students can receive automatic scoring and teachers will receive data on student performance. Students who complete Solos on their phone will want to use the Student Editions so they can consult the text while answering comprehension questions.



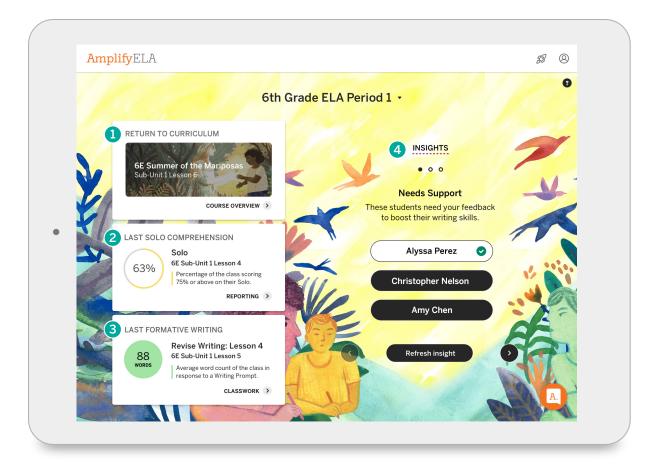
Data and feedback

Amplify ELA builds formative assessment moments into each lesson, so that teachers receive important data without having to stop teaching. This regular, reliable information about each student's performance allows teachers to tailor timely, actionable feedback and instruction to individual students' needs.

Homescreen puts data at your fingertips

Homescreen provides teachers with a snapshot of recent student performance. From Homescreen, teachers can quickly see how the class performed on reading comprehension in the last Solo assignment and on the last formative writing assignment. Homescreen also identifies and highlights students in need of additional support or feedback from the teacher.

Through Homescreen, teachers can quickly access the digital curriculum, Reporting, and Classwork. With these features at their fingertips, teachers are able to dig in deeper to see more information about student performance and manage students' differentiation levels.



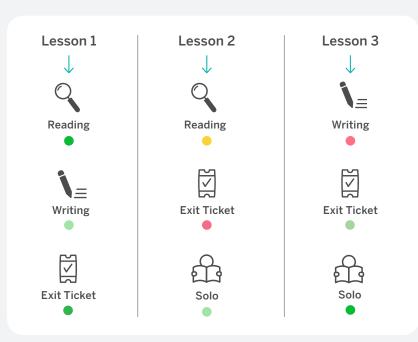
- Digital curriculum
- Reporting
- Classwork
- Insights

Embedded Assessment Measure supports personalized instruction

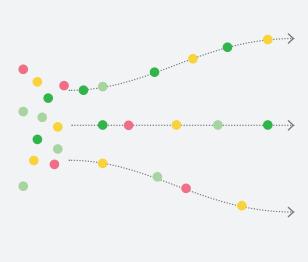
All Amplify ELA units include a robust system of embedded assessment that provides teachers actionable student performance data long before endof-unit or benchmark exams. The Embedded Assessment Measure (EAM) reports allow teachers to easily track and interpret student performance against the three core domains of Reading, Writing, and Language without ever interrupting the flow of daily instruction to test students.

The EAM system examines student performance on selected reading and writing activities, taking into account the difficulty of each activity. Teachers then receive EAM reports that provide an at-a-glance look at which students are at risk in each of the three core domains. EAM reports also provide recommendations about how to group students for differentiated instruction and extra practice during Flex Days.

1. Data collected for Reporting

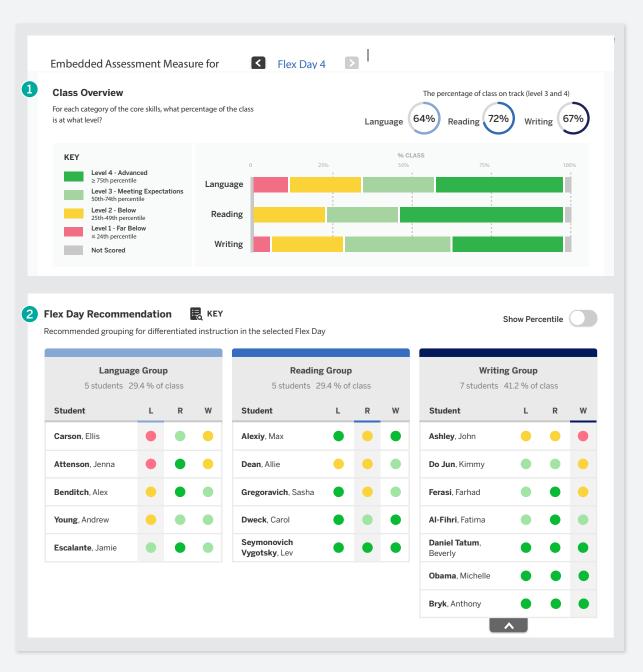


2. Performance data from lessons analyzed



3. Clear teacher reporting on three core domains





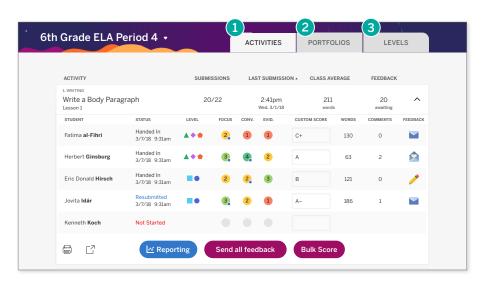
Work scored on a daily basis paints a clear picture of where students need support.

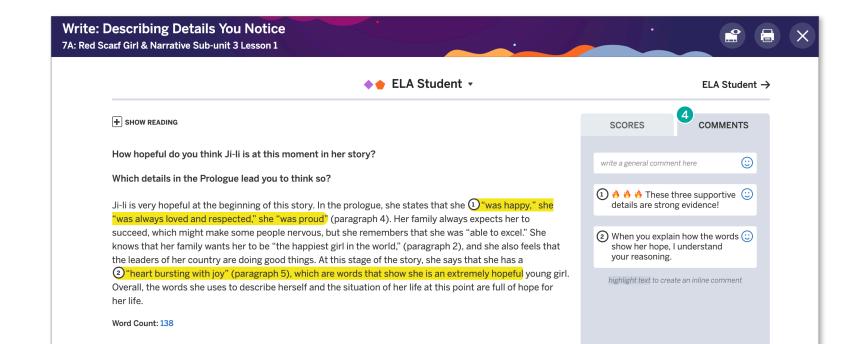
- **Class Overview**
- Recommended groups for targeted instruction

Classwork enables timely feedback

With Classwork, teachers can view and comment on student work and progress.

- In the **Activities** tab, teachers will see activities submitted by their students. Teachers can choose to see all activities or select specific activities.
 - Click on a specific activity to review students' scores and the differentiation level each student completed. Teachers can also access Reporting from this page to see more detailed information about their class and individual students.
 - · While on the Activities page, teachers can click on an individual student's name to view the student's work, provide feedback, review auto-scores for Automated Writing Evaluation (AWE), or provide a custom score or grade. If needed, teachers can click View Activity to go to the Digital curriculum and see the full activity.
- In the Portfolio tab, teachers can view student work, one student at a time. This tab also allows teachers to review status, scores, and feedback provided, and jump into student work at any time.
- The **Levels** tab allows teachers to quickly view student differentiation levels, so they can easily make adjustments based on student work or scores.
- With commenting, teachers can send timely feedback to students with the click of a button.





Reporting tracks student progress

Reporting provides teachers with detailed information on student progress with reading and writing skills. In Reporting, teachers can track productivity, comprehension growth, and Solo (or homework) completion, as well as view overall scores for specific skills.

- Writing Skills: Productivity (Conventions, Focus, and Evidence also available)
- Comprehension
- **Solo Completion**
- **Assessment Report**



Standards alignment and differentiation

Amplify ELA provides 100% standards-aligned lessons in both print and digital formats, with instant access to focus and coverage standards available as teachers move through the lessons.

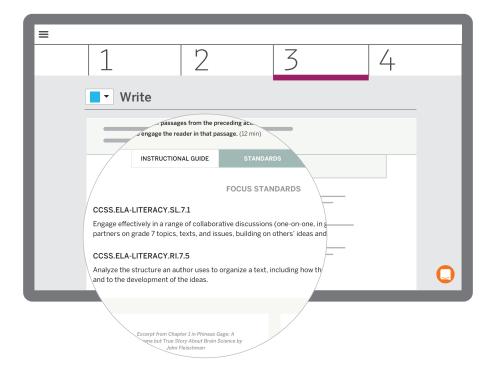
Universal Design for Learning (UDL) principles are at the heart of Amplify ELA, so the core curriculum is accessible to most students. For those needing additional help, five levels of differentiation are embedded within the lessons.

Amplify's approach to standards

Amplify ELA has an integrated approach to standards instruction. Lessons target the most compelling aspects of selected text passages, and instruction focuses on one or two standards that best support that work. These standards are identified as a lesson's focus standard(s). To ensure that students are working toward the level of rigor demanded by the standard, Amplify uses qualitative and quantitative measures, reader and task analysis, and Depth of Knowledge assessments. At the same time, working with complex text demands that readers work across standards. Amplify ELA lessons support this inclusive type of text exploration, rather than offering isolated standards practice. Those standards less central to the lesson are identified as coverage standards.

Amplify ELA makes it easy for teachers to identify and evaluate students' work with standards:

- The focus standard(s) are identified in the Instructional Guide and called out within the activities that provide practice and instruction aligned with those standards, allowing teachers to plan or adapt instruction accordingly.
- The Exit Ticket at the end of each lesson aligns to a lesson focus standard. Exit Ticket reporting provides teachers with a quick gauge of students' ability to work with that standard
- Each lesson also lists the coverage standards that students work with, allowing teachers to see full standards coverage throughout the program.



Assessment

With Amplify ELA's assessment tools, teachers don't have to wait until the end of a marking period to find out how their students are doing, nor do they have to interrupt instruction to gather performance data. The following assessment opportunities are embedded throughout the curriculum, providing teachers with the data they need to meet the needs of every student.

Formative assessments

Solos

- Students complete individually before class
- Teachers view scores in Classwork
- Teachers track comprehension growth in Reporting

In-lesson reading activities

- Students complete individually or in groups during class
- Teachers have suggested responses and follow-up questions in Instructional Guides
- Teachers view responses and scores in Classwork

In-lesson Writing Prompts

- Students complete individually during class
- Teachers have suggestions for On-the-Fly support in Instructional Guides
- Teachers find Automated Writing Evaluation (AWE) scores, assign their own rubric-based scores. and provide students with written feedback in Classwork
- Teachers track productivity in Reporting

Exit Tickets

- Students complete individually at the end of class
- Teachers view responses and scores in Classwork

Summative assessments

Unit essays

- Assess student understanding of content and student mastery of reading and writing skills and standards
- Include argumentative and informative prompts
- Provide practice with every stage of the writing process, from brainstorming to editing

Unit reading assessments

- Assess student understanding of content and student mastery of reading skills and standards
- Include reading comprehension questions and constructed response prompts
- Provide practice with the types of questions and activities students may encounter on end-ofvear state and national assessments

Interim assessments

- Assess student mastery of ELA skills and standards and provide information on progress toward end-of-year state and national assessments
- · Include reading comprehension questions and constructed response prompts
- Provide practice with the types of questions and activities students may encounter on end-of-year state and national assessments

Differentiation

The Amplify ELA curriculum is designed so that, whenever possible, one engaging activity serves the needs of every student, providing appropriate challenge and access for all. The program was built on the principles of Universal Design for Learning and reviewed by CAST, a non-profit education research and development organization. In cases when Amplify's Universal Design cannot meet the needs of all learners, the program provides materials that enable teachers to deliver differentiated instruction to help each and every student meet grade-level standards.

Six levels to support all students



CORE

Designed for students reading and writing at grade level. Universal Design for Learning principles provide the foundation for these activities aimed at supporting students in reading and understanding complex texts.



SUBSTANTIAL

Designed for students with learning disabilities or who need significant scaffolding to read complex text. Supports include Writing Prompts broken into small segments, graphic organizers, shortened reading passages, guiding questions, simplified Writing Prompts, and/or sentence starters.



EL/DEV

Designed for English learners (ELs) at the Developing level. Supports include simplified vocabulary, word banks, visual cues, prompts broken into small segments, shortened reading passages, guiding questions, and/or sentence starters.



MODERATE

Designed for students who need clear and strategic supports for vocabulary, language, and syntax in complex texts, including ELs at the Expanding level. Supports include guiding questions, a list of ideas to consider, sentence starters, and simplified language in Writing Prompts.



LIGHT

Designed for students approaching grade level and often able to work independently with vocabulary, language, and syntax in complex texts, including ELs at the Bridging level. Supports include sentence starters.



CHALLENGE

Designed for students who read and understand text at their grade level easily and fluently. The Core Writing Prompts often provide an appropriate challenge for these students. The Challenge prompts may ask students to compare two sections of text, create counterarguments, or find evidence to support both sides of an argument.


Lesson activity

In Amplify ELA lessons, activities with a plus icon contain differentiation levels that provide supports and extension activities to meet the needs of all learners.



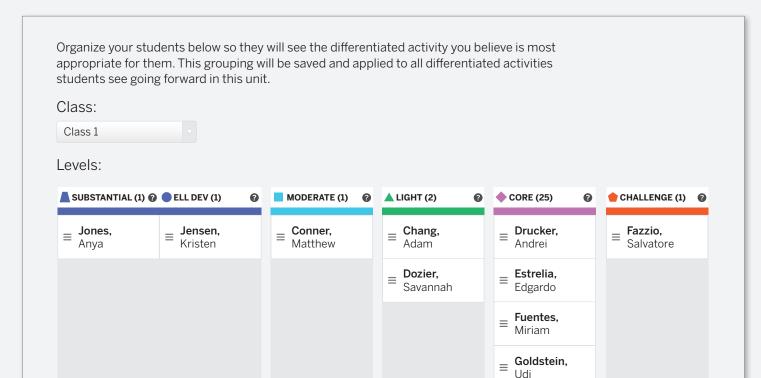
Lesson Brief-Differentiation

Directions in the Differentiation section of the Lesson Brief explain the types of supports provided in each level and when they may be helpful for particular students. This Differentiation section also provides suggestions and ideas on how to support ELs with strategies not included in the differentiated activities.



Student Level Assignments

In the Student Level Assignments screen, teachers easily drag and drop student names into the differentiation level appropriate for their needs.



English learner supports

Amplify ELA provides many supports for English learners (ELs), allowing teachers to adjust instruction so that ELs can access grade-level content along with their English-proficient classmates. These supports maintain academic rigor and high cognitive demand, while providing scaffolding to support learners at different language levels. They also help to reduce the language demands of learning while maintaining content and learning goals.



Supports include the following:

- Vocab App
- Visual supports for differentiated prompts
- Definitions of key vocabulary in differentiated activities
- Word banks in many writing activities
- Discussion Sentence Starters, Response Starters for Share activities, and sentence starters for differentiated prompts
- Simplified language in student directions and Writing Prompts
- Chunked directions and prompts
- Reduced amount of text
- Text previews, or short context setting introductions, to foster reading comprehension
- Sentence frames to provide language conventions and support reading comprehension
- Graphic organizers

Reading supports: Materials to help students struggling with context and text complexity.


Background docs

Each Amplify ELA unit comes with a background document to foster engagement, aid with comprehension, and establish context before students begin to read. These documents provide an introduction to each upcoming text; key vocabulary; and background information about the time period, setting, or key concepts students will encounter in the unit. English and Spanish versions available.



Text previews

Text previews, written at a lower Lexile level than the text, provide students with a preview of what they're going to read and focus their attention on key ideas. English and Spanish versions available.



Multi-Language Glossaries


Available in 11 languages: English, Arabic, Chinese, French, Haitian Creole, Portuguese, Russian, Spanish, Tagalog, Urdu, and Vietnamese.



The English-French Glossary aids students as they read passages with French vocabulary in Unit 6B: Mysteries & Investigations.

Differentiated Writing Prompts

Differentiated Writing Prompts support struggling students by providing segmented prompts with simplified language, guiding questions, and sentence starters.



Challenge level support

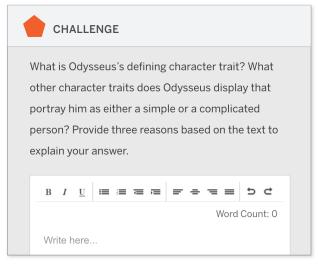
Amplify ensures that advanced students can work at their level through embedded Challenge supports and additional activities, while the Amplify Library, Archives, and Novel Guides provide support for more independent work.

- **Embedded Challenge level:** Differentiated prompts in the Challenge level push advanced students beyond the Core prompt by asking them to compare two texts, create counterarguments, or find evidence to support both sides of an argument.
- Additional Challenge work: These extra activities at the end of many lessons challenge students to read a new text and independently apply lesson skills to a written analysis of this text.
- **Novel Guides:** The Novel Guides can also be a compelling resource for students needing additional challenge. The guided reading questions and writing prompts included with each Novel Guide can be printed and distributed to offer additional reading opportunities and further challenge students working at an advanced level.
- **Amplify Library:** For those advanced students able to pursue academic study independently, the Amplify Library offers an extensive resource of more than 650 books ranging in reading level from grades 3–12.
- **Archives:** Within the Amplify Library, there are 17 curated Archives, each including 10-12 textual and multimedia sources, focused on a compelling topic for independent study. Archives cover topics closely related to the texts studied in the Amplify ELA units, and include two research questions to focus students' exploration.

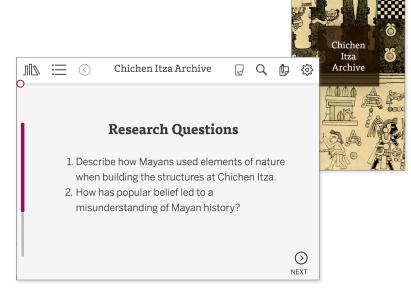
Archive topics include:

- Body Snatchers
- · Cesar Chavez and Migrant Workers
- · Chinese Cultural Revolution
- · Edgar Allan Poe

- · Harriet Tubman and the Underground Railroad
- · Modern Day Romeo and Juliet
- · Norse Mythology



Challenge level Writing Prompt



Chichén Itzá Archive

Additional program components


I like all the different videos and apps inside the lessons, they help me understand what we're reading.

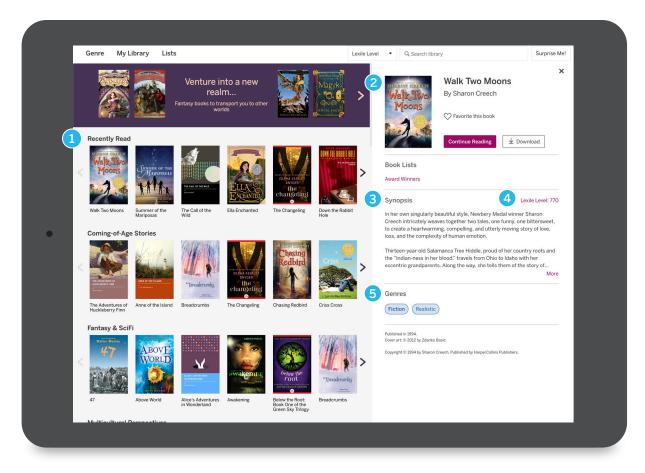
Multimodal and supplemental resources

Amplify ELA welcomes students into a vibrant community of readers and writers. Each activity is designed to support meaningful student interactions with the text and with their peers. Unique multimodal experiences such as **apps** and **Quests** keep students engaged, while supplemental resources such as the **Poetry in America** units, Amplify **Library**, **Novel Guides**, and **Grammar** units support and extend learning.

Amplify Library

The Amplify Library comprises more than 650 classic and contemporary fiction and nonfiction books in their entirety. The collection spans a wide range of genres, topics, and cultural perspectives—a diversity meant to support students as they develop literacy skills. The titles have Lexile levels spanning grades 3–12, providing books for students with varied reading abilities. The collection includes classics such as The Call of the Wild as well as modern titles including Walk Two Moons and Inside Out & Back Again. These texts are all aimed at supporting and extending work done with the core texts and fostering a love of reading and learning in all students.





- Recently Read
- **Book information**
- **Synopsis**
- Lexile Level
- Genres

Custom apps

The Amplify ELA curriculum includes a variety of custom apps in several units. These interactive experiences are strategically placed to allow students to work with key text elements or skills in new ways.



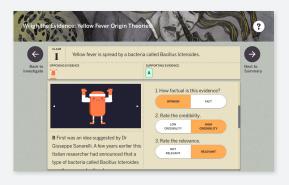




Scene of the Crime

(6B: Mysteries & Investigations)

Students arrange items in a room to match their understanding of a description of the room as it appears in Sir Arthur Conan Doyle's "The Speckled Band."





Evidence

(6B: Mysteries & Investigations)

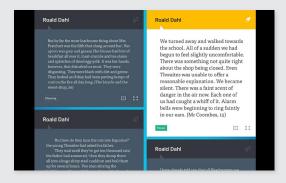
What is the cause of yellow fever? Students identify and evaluate evidence for each claim. Once all the evidence is ranked, cartoon avatars battle it out to see which claim prevails.





Vocab (All units)

The Vocab App helps students master vocabulary words through game-like activities that challenge students to think through morphology, analogy, and synonyms/antonyms, and to decipher meaning through context.





Spotlight

(All units)

Highlight and project strong examples of student work.

Quests: Immersive experiences

Quests are immersive team experiences. Students collaborate to solve mysteries, explore neurological disorders, and make sense of historical events. These week-long narrative lesson plans build on the literacy skills students have been developing in the core lessons while shaking up classroom routines and allowing students to take the lead.

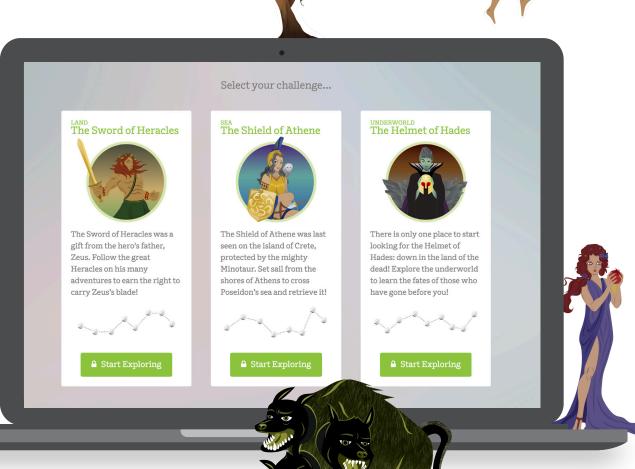






Myth World (6D: The Greeks)

Students use their devices to climb Mount Olympus or cross the Mediterranean Sea to Crete, discovering new myths along the way.



Novel Guides

Amplify ELA's Novel Guides provide teachers with flexible study guides for the books they most want to teach, some of which are available in the digital Amplify Library. Students focus on the strongest aspect of each novel as they explore and analyze key themes.

As opposed to the complete lessons, these guides provide students with lean, targeted instruction that follows Amplify ELA's pedagogy as they explore great literature.

The diverse selection of books in this series presents a range of genres and themes, from mystery to nonfiction and from social justice to identity and courage. Students explore classics and contemporary award winners, expand their literacy skills, and discover the rewards that come with close reading compelling texts. The Novel Guides are designed to be used flexibly and offer suggestions for implementation.

All Novel Guides are housed in the Amplify Library as downloadable and printable PDFs. They include student worksheets and instructions for the teacher to guide their students through a close read of a passage, and all the way to the end of a book.





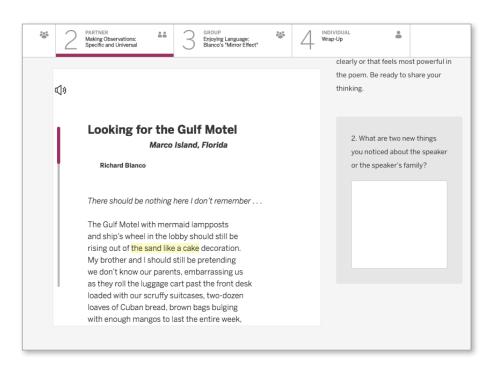
Amplify ELA partnered with Harvard professor Elisa New to create dynamic multimedia poetry lessons. These activities are focused on a diverse selection of contemporary poetry based on the public television series *Poetry in America*. The engaging lessons combine Amplify ELA's close reading pedagogy with video interviews with celebrities such as Regina Spektor, President Joe Biden, and Shaquille O'Neal discussing the power of poetry.

These poetry lessons are designed to be used flexibly, at the discretion of the teacher.



Author Richard Blanco reading his poem "Looking for the Gulf Motel."










Targeted grammar practice

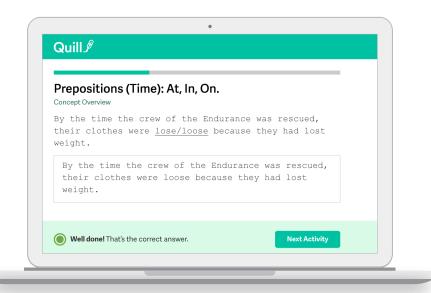
Teachers can choose when and how to use these materials to best suit their students' needs. The Grammar Pacing Guide in the Materials section of each Flex Day provides detailed recommendations for sequencing the following resources.

Mastering Conventions is a series of three downloadable PDF resources that provide extensive coverage of both remedial and grade-level grammar topics. Mastering Conventions contains materials for direct, whole-class, or smallgroup instruction, as well as individualized practice.





Amplify has also partnered with Quill.org to provide students with a set of online tools that help them apply grammar to their writing through interactive activities.



The foundation



Reading/Fluency

The middle grades are an essential period in the life of a reader. As the adolescent brain enters a phase of rapid growth, students are asked to draw on developing abilities to plan, coordinate, and consider intellectual interactions. Across subjects, students must learn to use their reading skills to build knowledge, solve problems, synthesize material, identify multiple perspectives, and analyze information. Students enter the middle grades with a wide range of reading abilities, making it even more important to develop these skills carefully.

To build these crucial capacities, readers at this age require deliberate practice with critical analysis. They need to access a purposeful sequence of text types and perspectives, gather evidence from the text, develop interpretations, consider the range of interpretations in the classroom community, and refine their understandings of both literal and figurative meaning. At the same time, texts are becoming increasingly complex, and most readers need support to continue to develop their reading fluency in the face of new vocabulary and unfamiliar syntax.



The Amplify reading program

The Amplify reading program aims to ensure deliberate practice with critical analysis, develop students' reading accuracy, and build student's knowledge through the following reading opportunities:

- Close reading activities: Daily lessons and instruction provide clear practice through structured close reading activities, where students closely read and reread—using the lens of the standards to discern what the writer is saying, analyze their choices, evaluate their claims and assumptions, and build content knowledge. These close reading activities are designed to engage and foster critical thinking with the texts, supporting students as they make meaning and develop their own analyses through a small set of repeated moves.
 - Analytic reading cycle: A basic cycle of reading instruction in these lessons asks students to:
 - 1. Select specific details from the text.
 - 2. Describe what they see in those details.
 - 3. Explain what those observations might signify.
 - 4. Connect moments or details within one text or across texts to build a larger idea or understanding. In every unit, Amplify ELA lessons ask students to describe and explain their ideas based on close observations of the text, encouraging them to develop their own more complex analyses using these fundamental building blocks.
 - The importance of collaboration: Just as strong readers check their analysis and understanding as new content is presented, the close reading activities provide ample opportunities for teachers to facilitate a discussion or partner students to compare their evidence and interpretations of the text. For this reason, most activities are designed to support a range of interpretations—as opposed to a pure reading comprehension exercise.
- Independent reading activities (Solos): In the Solo activities at the end of core lessons, students apply their developing skills to a new text while answering a range of auto-scored questions that track their ability to read a level text with accuracy. The close reading activities provide practice with

- the analytic cycle to build reading comprehension, while the Solos check students' level of independent reading comprehension to help teachers understand their progress and decide whether or not to provide additional Amplify supports for fluency practice.
- Reading in the Collections: The research-based Collection units in each grade provide opportunities for students to build content knowledge and adapt their reading skills to work with a variety of primary and secondary sources around a particular topic. The activities in the Collection units are designed to support students as they skim to find key pieces of information to answer a research question, compare perspectives of two or more articles, determine relevant sources and their credibility, and gather pertinent information for a discussion or debate.
- **Reading in the Amplify Library:** The Amplify Library offers an extensive variety of texts spanning many genres, interests, and reading levels to give students continual access to additional class and independent reading opportunities.

Foundational reading supports

- **Word knowledge:** The ability to access increasingly complex texts requires an increasing vocabulary and understanding of how words work. Amplify's Vocab App provides students with daily exposure to the key and challenging words needed to parse meaning from each text, as well as practice with a variety of activities that help students understand how to use context clues, word relations, morphology, and contextual definitions.
- Fluency support: The design of the Amplify reading program ensures that all students have access to fluent readings of each new text and opportunities to practice fluency themselves, but studies show that struggling readers benefit significantly from regular and deliberate fluency practice. With that in mind, each Amplify Flex Day contains a fluency activity, allowing students to regularly practice fluency (both rate and expression) with a partner using the unit text.

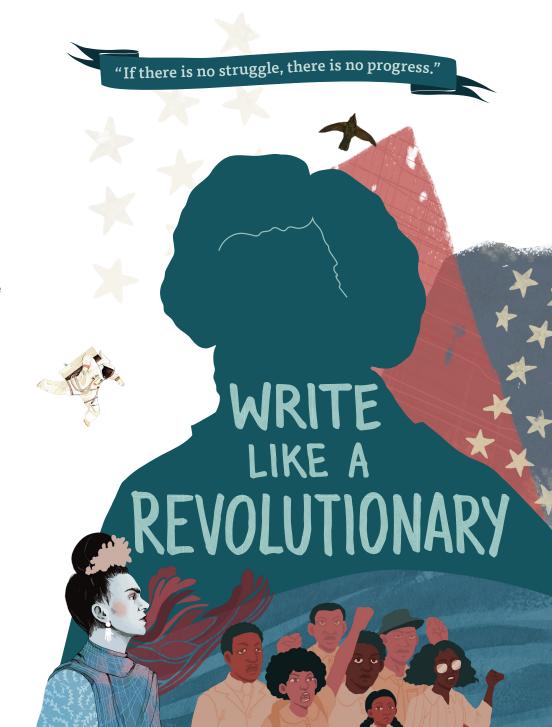
Writing

Students in the middle grades are invested in becoming effective communicators. Their thinking about text is gaining nuance, yet their grasp of sentence structure and their skill with using textual evidence often trails behind this complexity of thought. The Amplify writing program provides students with frequent practice with the types of writing called out in the standards. More importantly, it gives students ample practice figuring out what they notice and think about a subject that matters to them, then finding just the right words to communicate their thinking to readers.

Getting started with writing in Amplify

The Get Started lessons in the first unit of each grade begin with short narrative writing. Students start learning about writing as an opportunity to express a particular point of view, to "show" a reader how they observe the world. Responding to prompts like "Write about one moment when you were nervous" helps students accomplish three important goals:

- Build the writing-productivity muscle: The first ten days of instruction are designed to set up the habits and routines of a productive classroom community—most essentially, making sure that every student can produce 120–140 words (depending on the grade) in 10–12 minutes.
- Jump-start key writing skills: In these narrative writing activities, students practice focusing on one moment from an experience and using precise observations to describe that moment.
- **Establish a community of readers and writers:** The lessons provide materials and instruction to establish a structured writing routine: 10–12 minutes of independent writing with the teacher conducting short On-the-Fly conferences to support skill development, and a sharing session where students learn protocols for sharing their work with peers and providing targeted feedback.



The Reading/Writing connection: Writing to develop and communicate an idea

After the Get Started lessons, Amplify's writing instruction draws students into more complex work with text. Two or three times a week, the close reading session is followed by a 10–12-minute writing session, where students focus on one claim in response to an argumentative or informational prompt, use evidence from the text in support of their claim, and use conventions to communicate clearly.

As students move from unit to unit, they continue to respond to these almost-daily Writing Prompts, with this same emphasis on the skills of a focused claim, developed use of evidence, and clear use of conventions. This consistency supports continued progress with skills that play a key role in both argumentative and informational writing. And while this work is progressing, Amplify's Automated Writing Evaluation (AWE) provides continual measurement data about these skills each time a student writes. so teachers can understand patterns of progress, compare one piece of writing to another, and prioritize students for particular supports.

Summative essays: Writing to present and persuade an audience

These essay subunits move students through a 4–5-lesson writing process to plan, draft, revise, and polish a multi-paragraph argumentative or informational essay. These lessons build on the skills students have been developing in the writing activities of the core curriculum: Productivity, Focus, Use of Evidence, and Conventions. Students apply these skills to build structured body paragraphs around the same topic or theme, sequence and connect body paragraphs, formulate transitions between body paragraphs, write introductions that capture the logic of body paragraphs, create conclusions that begin to capture the larger meaning, and use rules of conventions and citations to produce a polished essay.

Writing in the Collections: Writing to answer a question

The research-based Collection units provide the same regular routines and essay activities as the other core units, but also have students conduct short research projects where they develop a research question, identify relevant and credible sources of information, and integrate information into a short piece of writing. In these units, students also work on a creative Writing Prompt, such as writing from the point of view of an actual *Titanic* passenger.

Supporting student writing: Providing targeted feedback and practice


Feedback plays a critical role in helping students meet the challenge of writing, which is why Amplify provides tools to help teachers give students regular, targeted feedback.

- On-the-Fly supports: The On-the-Fly supports embedded in each writing activity offer teachers guidance on how to provide effective over-theshoulder support for each Writing Prompt.
- Written feedback tools: Amplify Classwork contains tools for teachers to efficiently review and assess students' written work and provide students with small bites of feedback, allowing students to identify where and how they used a taught skill effectively.
- **Spotlight:** Spotlight is a digital app within the Amplify ELA digital curriculum that enables the teacher to easily highlight strong examples of student work and project these excerpts to use for instruction—or simply for student appreciation!
- Flex Days and Revision Assignments: The Revision Assignments built into the Flex Days and embedded within the early lessons provide regular instruction and opportunities for students to practice a taught skill, while also practicing the skill of revision.

Speaking and listening

Strong texts necessitate and support frequent collaborative discussion. As students determine key ideas and details, notice a writer's craft, and integrate information from the text with what they know, they need to consider a range of interpretations to refine their understanding. Amplify lessons provide regular opportunities for students to practice and benefit from sharing their thoughts in academic conversation, more formal discussions and debates, and prepared performances and presentations. These opportunities are fully integrated into the process of close reading and rigorous writing to complement and support students' literacy work.

- Daily academic discussion: The teacher instructional materials note key moments for discussion in pairs, small groups, or the whole class as part of the lesson's close reading session. These discussions have clear direction and purpose—sometimes they serve to surface the range of observations students have gathered from their first read; other times, they have students use those observations to collaborate and refine their understanding of the text.
- Formal debates and discussion: Working with complex texts or multiple texts surfaces a range of questions and perspectives. Formal debate structures challenge students to use evidence-driven argument and counterargument, and to understand and evaluate the logic and strength of an opposing perspective. Amplify's Socratic seminars and fishbowl discussions support students as they develop norms and processes to allow for an effective exchange of ideas in their classrooms.
- **Performance and presentation:** Across grades, students have opportunities to work with the text, their ideas, and their peers through various types of performances and presentations. As students plan and perform a scene from a text, engage in conversation as they role-play as passengers on the *Titanic*, or deliver their own version of an abolitionist speech, they are learning to adapt language from the text to a particular purpose.



Amplify ELA research base

Grounded in learning science and tailored for adolescent learners, Amplify ELA is a strong integrated curriculum that promotes a rigorous and riveting classroom culture around literacy for all. Amplify ELA is based on extensive research into learning, cognition, and how students develop literacy skills. The program challenges all students to work critically and successfully with complex text, taking into account the specific developmental needs and motivations of this age group.

The Amplify ELA curriculum is built on five research-based pillars:

1. A focus on adolescent engagement

Educating young adolescents is a critical endeavor with unique challenges and opportunities. Middle grade students are peer oriented and thrive when given collaborative, social, and experiential learning opportunities, 1,2 and middle grade education should therefore include relevant, challenging, and exploratory curricula with varied and diverse teaching approaches.² Accordingly, Amplify ELA targets student engagement and leverages adolescents' natural inclinations toward collaboration, exploration, and autonomy. This can be seen across the Amplify ELA curriculum in the careful selection of engaging texts, in collaborative activities, and in student-led inquiry-based immersive interactive learning experiences. Psychologically, middle grade students seek to become independent, desire recognition for efforts and achievements, are self-conscious and sensitive to criticism, and generally exhibit a drop in self- competence in academic subjects.² Amplify's curriculum aims to cultivate intrinsic motivation—the inherent tendency to seek out challenges, explore, and learn. Feelings of competence, relatedness, and autonomy are paramount to intrinsic motivation,³ and Amplify ELA fosters these through components such as differentiated support, frequent feedback, student-led discussions, and routines that build a collaborative, productive, and empathetic community of readers and writers.

2. Text at the center

Text types: Amplify ELA cultivates literacy through rich, multimodal experiences of high-quality texts. Research suggests that students should work with a rich balance of fiction and informational text to build knowledge of both world and word.⁴ Studies also stress the importance of including a variety of engaging texts that appeal to culturally diverse students. 5, 6 Providing students with domain-specific complex texts enables them to build critical literacy skills and gain necessary content knowledge.^{4,7} Amplify places engaging rigorous texts that reflect a range of cultures, ethnicities, and experiences at the center of each learning experience, sequenced so that students continue to build knowledge as they progress to the next grade.

Reading and writing. Reading and writing are best taught together. To write well, students need to become skillful readers of texts.8 Amplify ELA's effective instruction in reading comprehension emphasizes close reading—the intensive analysis of high-quality text "in order to come to terms with what it says, how it says it, and what it means." This type of reading is a key component of college and career readiness.9 Close reading instruction is linked to significant gains in reading proficiency and students' self-perceptions around reading, particularly for struggling readers. 10 Student writing is influenced by the books they read. 11-14 Additionally, strong writing instruction and practice improves reading comprehension and fluency. 15 Therefore, writing and reading activities are highly connected in the Amplify ELA curriculum. Students in Amplify ELA write regularly for an authentic audience and are given frequent writing prompts to both paraphrase and interpret the texts they are reading.

Vocabulary. Vocabulary knowledge plays a critical role in reading comprehension and overall academic success, 16-19 and research suggests vocabulary instruction should include frequent, varied, direct, and contextualized exposures to words 20 and extended in-depth instruction in definitional and contextual information and word-learning strategies.^{21–23} Additionally, students should have regular and varied encounters with Tier Two (high-frequency and sophisticated words that students often do not know) and academic vocabulary.^{24,25} Amplify's approach to vocabulary instruction encompasses all of these components, and Amplify ELA's embedded Vocab App provides students with differentiated content drawn from the texts in their current unit.

3. High expectations and strong supports

Amplify ELA meets students where they are while maintaining grade-level rigor for all. Through its differentiated instruction model, the curriculum is designed to "provide equity of access to excellence for the broadest possible range of learners." 26 Research on differentiated instruction shows broad benefits in student achievement and school satisfaction for a wide variety of learners. 27-29 Amplify provides six levels of activities, designed to support a range of English learners (ELs), students with special needs, and advanced students. To support reading comprehension and language production, Amplify ELA employs scaffolds such as text previews, simplified language, visual supports, sentence starters or frames, word banks, guiding questions, graphic organizers, and sentence models.

4. Active, multimodal, and collaborative learning

Students thrive when classroom activities are social and varied.² Amplify ELA employs direct instruction, student-centered active learning, multimodal instruction, and ample opportunity for student collaboration. Explicit instruction—direct teaching, teacher modeling, and guided

practice of literacy skills 30—is highly effective, particularly for promoting acquisition of literacy skills. 6, 30, 31 Additionally, the middle school movement calls for instruction that gets students to actively construct knowledge through problem-solving, questioning, or inquiry.² Amplify students have many opportunities for active inquiry and learning, including whole-class discussions, small-group work, Reader's Theater, and Quests. Amplify ELA's effectiveness is maximized when students use the curriculum's many digital tools and affordances. Materials supplied in several presentation modes can facilitate learning and retention of information, particularly for lower-achieving students.³²⁻³⁴ Last, research on effective reading programs demonstrates the importance of collaboration in middle grade classrooms. 35-37 Within Amplify ELA, there are frequent opportunities for collaboration as students analyze texts, during writing activities, and across student-led activities such as fishbowl discussions, Socratic seminars, and debates.

5. Feedback and assessment

Amplify ELA's curriculum incorporates many opportunities for formative assessment—or assessment designed to give feedback on student performance that leads to improved learning outcomes.³⁸ Frequent feedback motivates students, empowers them to be self-regulated learners, and is critical to their success at a given task. 39,40 Low-stakes formative assessment moments provide opportunities for student growth and learning and are critical to academic success.^{2, 41} Within Amplify ELA, software tools and rubrics enable teachers to provide students with written feedback and measure each student's progress. They also auto-assess students' vocabulary acquisition and performance on comprehension tasks. Additionally, Amplify's unique Embedded Assessment Measure tracks students' reading, writing, and language performance across lessons and provides teachers with recommendations on how to best support each student.

References

- 1. Archer, A. L., & Hughes, C. A. (2010). Explicit instruction: Effective and efficient teaching. Guilford Press
- 2. Beck, I. L., McKeown, M. G., & Kucan, L. (2002). Bringing words to life: Robust vocabulary instruction. New York: Guilford.
- 3. Biancarosa, G., & Snow, C. (2004). Reading next-A vision for action and research in middle and high school reading. A report to the Carnegie Corporation of New York (2nd Ed.). Washington, DC: Alliance for Excellent Education.
- 4. Biemiller, A. (2000). Vocabulary: The missing link between phonics and comprehension. Perspectives. The International Dyslexia Association, 26, 26-30.
- 5. Burris, C. C., & Garrity, D. T. (2008). Detracking for excellence and equity. ASCD.
- 6. Burris, C. C., Wiley, E., Welner, K., & Murphy, J. (2008). Accountability, rigor, and detracking: Achievement effects of embracing a challenging curriculum as a universal good for all students. Teachers College Record, 110(3), 571-607.
- 7. Chen, G., & Fu, X. (2003). Effects of multimodal information on learning performance and judgment of learning. Journal of Educational Computing Research, 29(3), 349-362.
- 8. Cohen, E. G., & Lotan, R. A. (1997). Working for equity in heterogeneous classrooms: Sociological theory in practice. Sociology of Education Series. Teachers College Press, 1234 Amsterdam Avenue, New York, NY 10027 (paperback: ISBN-0-8077-3643-0; clothbound; ISBN-0-8077-3644-9).
- 9. Eckhoff, B. (1983). How reading affects children's writing. Language Arts, 60(5), 607-616.
- 10. Edwards, S. (2015). Active learning in the middle grades. Middle School Journal, 46(5), 26-32.
- 11. Fisher, D., & Frey, N. (2014). Close reading as an intervention for struggling middle school readers. Journal of Adolescent & Adult Literacy, 57(5), 367-376.
- 12. Graham, S., Harris, K., & Hebert, M. A. (2011). Informing writing: The benefits of formative assessment. Washington, DC: Alliance for Excellent Education.
- 13. Graham, S., & Hebert, M. (2010). Writing to read: A metaanalysis of the impact of writing and writing instruction on reading. Harvard Educational Review, 81(4), 710-744.
- 14. Graves, D. H. (1983). Writing: Teachers and children at work. Heinemann Educational Books, 4 Front St., Exeter, NH 03833.

- 15. Graves, D., Tuyay, S., & Green, J. (2004). What I've learned from teachers of writing. Language Arts, 82(2), 88.
- 16. Graves, M. F. (2016). The vocabulary book: Learning and instruction. Teachers College Press.
- 17. Graves, M. F., Cooke, C. L., & LaBerge, M. J. (1983). Effects of previewing difficult short stories on low ability junior high school students' comprehension, recall, and attitudes. Reading Research Quarterly, 18, 262-276.
- 18. Graves, M. F., & Fink, L. S. (2007). Vocabulary instruction in the middle grades. Voices from the Middle, 15(1),13.
- 19. Hirsch, E. (2006). Building knowledge. American Educator, 30(1), 8-51.
- 20. International Reading Association & National Middle School Association. (2001). Supporting young adolescents' literacy learning: A joint position statement of the International Reading Association and the National Middle School Association. Newark, DE: IRA.
- 21. Lehr, F., Osborn, J., & Hiebert, E. H. (2004). A focus on vocabulary. Honolulu, HI: Pacific Regional Educational Laboratory.
- 22. Locke, E. A., & Latham, G. P. (2002). Building a practically useful theory of goal setting and task motivation: A 35-year odyssey. American Psychologist, 57(9), 705.
- 23. Marchand-Martella, N.E., & Martella, R. C. (2013). Explicit instruction. In W. L. Heward (Ed.), Exceptional children (10th ed.)(166-168). Columbus, OH: Person/Merrill.
- 24. Marchand-Martella, N. E., Martella, R. C., Modderman, S. L., Petersen, H. M., & Pan, S. (2013). Key areas of effective adolescent literacy programs. Education and treatment of children, 36(1), 161-184.
- 25. Mayer, R. E. (1997). Multimedia learning: Are we asking the right questions?. Educational Psychologist, 32(1),1-19.
- 26. Murray, D. M. (1990). Write to learn. New York: Holt, Rinehart & Winston.
- 27. National Middle School Association. (2010). This we believe: Successful schools for young adolescents: A position paper of the National Middle School Association. National Middle School Association.

- 28. National Reading Panel (2000). Teaching children to read: An evidence-based assessment of the scientific research literature on reading and its implications for reading instruction. Washington DC: National Institute of Child Health and Human Development.
- 29. Nesin, G. (2012). Active Learning. This we believe in action: Implementing successful middle level schools (17-27). Westerville, OH: Association for Middle Level Education.
- 30. Nicol, D. J., & Macfarlane-Dick, D. (2006). Formative assessment and self-regulated learning: A model and seven principles of good feedback practice. Studies in Higher Education, 31(2), 199-218.
- 31. Ryan, R. M., & Deci, E. L. (2000). Self-determination theory and the facilitation of intrinsic motivation, social development, and well-being. American Psychologist, 55(1), 68.
- 32. Safer, N., & Fleischman, S. (2005). Research matters: How student progress monitoring improves instruction. Educational Leadership, 62(5), 81-83.
- 33. Schnotz, W., & Kulhavy, R. (Eds.). (1994). Comprehension of graphics. Oxford, England: Pergamon.
- 34. Shanahan, T. (2012). What is Close Reading? Retrieved from https://shanahanonliteracy.com/blog/what-is-closereading
- 35. Shanahan, T., Fisher, D., & Frey, N. (2012). The challenge of challenging text. Educational Leadership, 69(6), 58-62.
- 36. Shanahan, T. & Shanahan, C. (2008). Teaching disciplinary literacy to adolescents: Rethinking content-area literacy. Harvard Educational Review, 78(1), 40-59.
- 37. Slavin, R. E. (1996). Research on cooperative learning and achievement: What we know, what we need to know. Contemporary Educational Psychology, 21(1), 43-69.
- 38. Slavin, R. E., Cheung, A., Groff, C., & Lake, C. (2008). Effective reading programs for middle and high schools: A best-evidence synthesis. Reading Research Quarterly, 43(3), 290-322.
- 39. Tomlinson, C. A. (2015). Teaching for excellence in academically diverse classrooms. Society, 52(3), 203-209.
- 40. Willingham, D. T. (2006). How knowledge helps. American Educator, 30(1), 30-37.

Built by educators for educators

Content experts:

Brian Anthony

Catherine Cafferty

Bonnie Dobkin

Dawn Dolinski

Nan Fitzgerald

Sarah Garrett

Irene Kelly

Teri Kinney

Jeffrey Miller

Yasuko Morisaki

Lesley Perez

Hannah Pulit

Theodora Redding

Deborah Sabin

Kamilah Simpson

Matt Soucy

Sarah Worthington

Educator Advisory Panel:

Charlene Ambroise

Carrie Amon

Madison Akins

Sandy Beck

Janine Bracco

Danling Fu

Martha Griffith

Christy Harmoch

Crystal McEvoy

Cvnthia Mitchell

Ruchelle Priester

Gail Sigelakis

It has been exciting to build our program in partnership with hundreds of excellent teachers who opened up their classrooms and provided feedback on lessons. Their observations were critical in helping us better understand what was needed to help students reach their academic goals. I am also so grateful to the wonderful group of dedicated educators, administrators, and specialists who wrote these lessons.



Staff credits:

India Amos	Barbara Crook	Mostafa Habib	Rebecca Mazzoni	Jill Preston	Elizabeth Thiers
Kirsten Anderson	Monica Dalvi	Caroline Hadilaksono	Tre McClendon	Diana Projansky	Nancy Tsai
Brian Anthony	Krista Daly	Ken Harney	Susan Meyer	Hannah Pulit	Jonathan Tully
Andrew Avery	Elizabeth Dantzler	Ian Scott Horst	Jeff Miller	Theodora Redding	Emily Turner-Julier
Jennifer Ball	Bonnie Dobkin	Susan Kano	Yasuko Morisaki	Max Reinhardsen	Elizabeth Von Schoff
Amanda Behm	Dawn Dolinski	Anna Katterjohn	Meredith Mormile	Syed Rizvi	Leah Walker
Laurie Bell	Gregg Driben	Irene Kelly	Ian Nies	Amanda Rodi	Claire Wang
Maia Benaim	Matthew Ely	Sean Kelley	Tory Novikova	Deborah Sabin	Karen Wang
Brian Black	Ayala Falk	Teri Kinney	Zoe O'Brian	Kelly Saxton	Augustina Warton
Allie Bogus	Pedro Ferreira	Linni Kral	Erin O'Donnell	Miranda Schwartz	Margaret Wickham
Candy Bratton	Edel Ferri	Robert Kurilla	Chris O'Flaherty	Rachel Schwartz	Paige Womack
Catherine Cafferty	Nan Fitzgerald	Tashi Lama	Chioma Okpara	Sabir Shrestha	Sarah Worthington
Kristen Cenci	Ana Fonseca	Andrea Lausevic	Eddie Peña	Kamilah Simpson	Jessica Yin Gerena
Irene Chan	Beth Frey	Christina Lee	Lesley Perez	Abigail Sindzinski	Ana Zapata
Susan Chicoski	Nicole Galuszka	Melissa Lewis	Lisa Perniciaro	Jennifer Skelley	
Alexandra Clarke	Sarah Garrett	Amy Liu	Mike Peterson	Aimee Smith	
Alix Clyburn	Roza Gazarian	Dan Lucas	Emmely Pierre-Louis	Matt Soucy	
Fred Cofone	Udi Goldstein	Patrick Mahony	Jackie Pierson	Jordan Stine	
Samuel Crane	Jessica Graham	Shivani Manghnani	Brenda Pilson	Stacey Sundar	

Image credits:

Illustrations copyright © 2013 by Gris Grimly. Used by permission of HarperCollins Publishers (front cover and page 27); Image from iStockphoto by Getty Images (page 35).

Customer support

Help



Scroll to the bottom of the Global Navigation Menu to access Help, where you'll find answers to the most frequently asked questions.

Teachers can also access Help at my.amplify.com/help.

Amplify Resources



The Amplify Resources website provides additional information for teachers, including planning and pacing guides, supports for teaching, screencasts, and tutorials

to help teachers understand how to use all parts of the curriculum. On the site, teachers will find information about teaching reading, writing, vocabulary, and grammar; assessment; and providing feedback and differentiation.

Teachers can easily access the Amplify Resources website through the Global Navigation Menu, or at resources.learning.amplify.com.

Intercom



For any questions, connect with Amplify directly from the digital curriculum by clicking on the Live Chat icon. Your question or comment will go directly to Amplify Customer Care team and will be answered promptly.

Amplify Customer Care



Amplify staff is ready to help with any issues you may have regarding any aspect of the ELA program, from pedagogy to technology.

To contact us, simply email: elahelp@amplify.com or call 1 (800) 823-1969 if you prefer to speak to someone directly.

For more information about Amplify ELA, visit amplify.com/amplify-ela-lausd.



55 Washington Street, Suite 800, Brooklyn, NY 11201

© 2021 Amplify Education, Inc.
All trademarks and copyrights are the